


EFFECTIVE SEPTEMBER 4-29, 1962

NORTHWEST

Orient AIRLINES



**DAILY POLAR JETS BETWEEN
NEW YORK and TOKYO**

(EXCLUSIVE ROUTE! 2,000 MILES SHORTER)

CHICAGO and TOKYO

4 POLAR JETS WEEKLY

NWA QUICK REFERENCE SCHEDULES

BETWEEN CHICAGO AND MINNEAPOLIS-ST. PAUL

LEAVE CHICAGO (O'Hare)	ARRIVE TWIN CITIES	ENROUTE STOPS	FLIGHT and SERVICE	DAILY Except as noted	EQUIP-MENT	MEAL SERV-ICE	LEAVE TWIN CITIES	ARRIVE CHICAGO (O'Hare)	ENROUTE STOPS	FLIGHT and SERVICE	DAILY Except as noted	EQUIP-MENT	MEAL SERV-ICE
8:00 a	8:09 a	NON-STOP	415FR	Su.	720B	B	6:30 a	8:30 a	NON-STOP	700FR		720B	B
9:55 a	10:04 a	NON-STOP	425FR	Sa.	720B		7:05 a	9:05 a	NON-STOP	414FR	Sa,Su.	720B	B
10:20 a	11:40 a	Two-Stop	433FT	Sa.	Jet-Prop		9:45 a	12:00 a	NON-STOP	418FT	Sa.	Jet-Prop	
11:15 a	11:34 a	NON-STOP	21FT		Jet-Prop		9:50 a	1:33 p	Two-Stop	420F		DC-8	
1:15 p	1:34 p	NON-STOP	435FT		Jet-Prop		12:00 a	2:00 p	NON-STOP	428FR		DC-8	L
3:00 p	3:10 p	NON-STOP	441FR		DC-8		1:00 p	3:15 p	NON-STOP	710FT		Jet-Prop	
4:45 p	4:54 p	NON-STOP	447FR		720B		1:55 p	5:43 p	Two-Stop	444F		DC-6B	
5:35 p	5:54 p	NON-STOP	703FT		Jet-Prop		3:30 p	5:45 p	NON-STOP	456FT		Jet-Prop	
6:25 p	6:44 p	NON-STOP	453FT	Sa.	Jet-Prop	D	4:30 p	6:30 p	NON-STOP	476FR		DC-8	
7:40 p	7:50 p	NON-STOP	481FR		DC-8		5:30 p	7:45 p	NON-STOP	482FT	Sa.	Jet-Prop	D
8:40 p	9:52 p	One-Stop	307F	Sa.	DC-6B		6:35 p	8:50 p	NON-STOP	484FT		Jet-Prop	D
10:40 p	11:34 p	One-Stop	721FT		Jet-Prop		11:50 p	2:20 a	NON-STOP	40FT		DC-7C	
2:20 a	2:57 a	NON-STOP	45FT		DC-7C								
4:45 a	5:22 a	NON-STOP	919C	Sa Su Mo	DC-7C								

BETWEEN NEW YORK-NEWARK AND MINNEAPOLIS-ST. PAUL

LEAVE NEW YORK/NEWARK	ARRIVE TWIN CITIES	ENROUTE STOPS	FLIGHT and SERVICE	DAILY Except as noted	EQUIP-MENT	MEAL SERV-ICE	LEAVE TWIN CITIES	ARRIVE NEW YORK/NEWARK	ENROUTE STOPS	FLIGHT and SERVICE	DAILY Except as noted	EQUIP-MENT	MEAL SERV-ICE
IDL 8:15 a	10:04 a	One-Stop	17/425FR	Sa.	720B	B	6:25 a	IDL 11:51 a	One-Stop	208FR		DC-8	B
EWR 8:15 a	11:34 a	Two-Stop	21FT		Jet-Prop	B	7:30 a	EWR 12:22 p	NON-STOP	58FT		Jet-Prop	B
IDL 8:45 a	10:23 a	One-Stop	205FR		DC-8	B	10:45 a	IDL 4:08 p	One-Stop	214FR		720B	L
IDL 11:30 a	1:34 p	One-Stop	25FR/435FT		720B/Jet-P	L	10:50 a	IDL 7:45 p	Three-Stop	906T	Fr Sa Su	DC-7C	D
EWR 12:45 p	2:44 p	One-Stop	27FT		Jet-Prop	L	12:15 p	IDL 4:35 p	NON-STOP	216FR		720B	L
IDL 1:00 p	6:20 p	Three-Stop	903T	Su.	DC-7C	L	12:40 p	IDL 8:35 p	Three-Stop	218FT		DC-7C	D
IDL 3:00 p	6:48 p	Two-Stop	217FT		DC-7C	D	3:15 p	EWR 8:56 p	One-Stop	22FT		Jet-Prop	D
EWR 5:00 p	7:05 p	One-Stop	59FT		Jet-Prop	D	4:00 p	IDL 10:50 p	One-Stop	908T	*Fr.	DC-7C	D
IDL 6:00 p	7:38 p	One-Stop	229FR		720B	D	5:15 p	EWR 11:40 p	Two-Stop	54FT		Jet-Prop	D
IDL 7:45 p	8:25 p	NON-STOP	235FR		720B	D	6:00 p	IDL 10:20 p	NON-STOP	230FR		720B	D
IDL 10:30 p	2:57 a	Two-Stop	45FT		DC-7C	D	9:20 p	IDL 6:05 a	Two-Stop	912C	Sa,Su.	DC-7C	D
IDL 1:00 a	5:22 a	One-Stop	919C	Sa Su Mo	DC-7C	B	11:50 p	IDL 8:00 a	Two-Stop	40FT		DC-7C	B

*Operates day shown only

BETWEEN NEW YORK-NEWARK AND SEATTLE-TACOMA

LEAVE NEW YORK/NEWARK	ARRIVE SEATTLE/TACOMA	ENROUTE STOPS	FLIGHT and SERVICE	DAILY Except as noted	EQUIP-MENT	MEAL SERV-ICE	LEAVE SEATTLE/TACOMA	ARRIVE NEW YORK/NEWARK	ENROUTE STOPS	FLIGHT and SERVICE	DAILY Except as noted	EQUIP-MENT	MEAL SERV-ICE
IDL 8:15 a	12:40 p	Two-Stop	17FR		720B	B, L	7:00 a	EWR 8:56 p	Five-Stop	602/22FT		Jet-Prop	B, D
IDL 11:30 a	3:20 p	One-Stop	25FR		720B	L	7:40 a	IDL 5:57 p	Two-Stop	100/16FR		L	
EWR 12:45 p	7:04 p	Three-Stop	27FT/77FR		Jet-P/720B	L, D	8:55 a	IDL 10:20 p	Five-Stop	54FT/230FR		Jet-P/720B	L, D
EWR 12:45 p	9:30 p	Six-Stop	27FT		Jet-Prop	L, D	9:00 a	IDL 5:57 p	One-Stop	16FR		720B	L
IDL 3:00 p	11:10 p	Three-Stop	217/59FT	†	7C/Jet-P	D	10:50 a	IDL 10:20 p	Two-Stop	70FT/230FR		Jet-P/720B	L, D
IDL 3:00 p	11:35 p	Four-Stop	217/85FT		7C/Jet-P	D	10:50 a	EWR 11:40 p	Four-Stop	70/54FT		Jet-Prop	L, D
EWR 5:00 p	11:10 p	Two-Stop	59FT	†	Jet-Prop	D	2:00 p	IDL 8:00 a	Seven-Stop	40FT		DC-7C	D, B
EWR 5:00 p	11:35 p	Three-Stop	59/85FT		Jet-Prop	D	11:00 p	IDL 6:37 a	NON-STOP	30FR		720B	
IDL 6:00 p	9:00 p	NON-STOP	33FR		720B	D	1:10 a	IDL 11:51 a	Three-Stop	80/208FR		720B/DC-8	B
IDL 10:30 p	11:05 a	Seven-Stop	45FT		DC-7C	B	1:35 a	EWR 12:22 p	One-Stop	58FT	†	Jet-Prop	B

†Flight 59 last operation Sept. 16

†Flight 58 last operation Sept. 17

BETWEEN CHICAGO AND SEATTLE-TACOMA

LEAVE CHICAGO (O'Hare)	ARRIVE SEATTLE/TACOMA	ENROUTE STOPS	FLIGHT and SERVICE	DAILY Except as noted	EQUIP-MENT	MEAL SERV-ICE	LEAVE SEATTLE/TACOMA	ARRIVE CHICAGO (O'Hare)	ENROUTE STOPS	FLIGHT and SERVICE	DAILY Except as noted	EQUIP-MENT	MEAL SERV-ICE
10:05 a	12:40 p	One-Stop	17FR		720B	L	7:40 a	2:10 p	One-Stop	100FR		720B	L
1:15 p	9:30 p	Five-Stop	435/27FT		Jet-Prop	D	9:00 a	2:24 p	NON-STOP	16FR		720B	
1:30 p	3:20 p	NON-STOP	25FR		720B	L	10:50 a	7:45 p	Two-Stop	70/482FT	Sa.	Jet-Prop	L, D
3:00 p	7:04 p	Two-Stop	441/77FR		DC-8/720B	D	2:00 p	2:20 a	Five-Stop	40FT		DC-7C	D
6:25 p	11:10 p	One-Stop	453/59FT	Sa,†	Jet-Prop	D	11:30 p	6:00 a	One-Stop	120FR		720B	
6:25 p	11:35 p	Two-Stop	453/85FT	Sa.	Jet-Prop	D	1:10 a	8:30 a	Two-Stop	80/700FR	Sa,Su,†	720B	B
7:00 p	8:50 p	NON-STOP	707FR		720B	D	1:35 a	9:05 a	One-Stop	58FT/414FR		Jet-P/720B	B
2:20 a	11:05 a	Five-Stop	45FT		DC-7C	B							

†Flight 59 last operation Sept. 16

†Flight 58 last operation Sept. 17

BETWEEN WASHINGTON, D. C. AND DETROIT

LEAVE WASHINGTON/BALTIMORE	ARRIVE DETROIT	ENROUTE STOPS	FLIGHT and SERVICE	DAILY Except as noted	EQUIP-MENT	MEAL SERV-ICE	LEAVE DETROIT	ARRIVE WASHINGTON/BALTIMORE	ENROUTE STOPS	FLIGHT and SERVICE	DAILY Except as noted	EQUIP-MENT	MEAL SERV-ICE
8:10 a	9:50 a	Two-Stop	301FT	Sa,Su.	Jet-Prop	B	7:00 a	10:15 a	One-Stop	300FT	Sa,Su.	Jet-Prop	
10:35 a	12:50 p	Two-Stop	305F		DC-6B		7:45 a	11:22 a	One-Stop	302F	Sa.	DC-6B	B
12:00 a	1:05 p	One-Stop	303FT		Jet-Prop	L	9:55 a	†12:05 p	NON-STOP	†80FR		720B	
†1:45 p	1:55 p	NON-STOP	†77FR		720B	L	10:00 a	1:45 p	Two-Stop	304FT		Jet-Prop	
3:00 p	5:15 p	Two-Stop	307F	Sa.	DC-6B		1:55 p	5:35 p	One-Stop	306F		DC-6B	
5:00 p	7:25 p	Two-Stop	309F		DC-6B	D	2:00 p	5:05 p	One-Stop	310FT	Sa.	Jet-Prop	
6:00 p	6:40 p	NON-STOP	311FT	Sa.	Jet-Prop	D	4:00 p	8:12 p	Two-Stop	316F		DC-6B	D
6:20 p	8:05 p	One-Stop	315F	Sa.	DC-6B	D	5:30 p	8:03 p	NON-STOP	312FT	Sa.	Jet-Prop	D
9:45 p	11:30 p	Two-Stop	345FT		Jet-Prop		6:45 p	10:57 p	Two-Stop	318F	Sa.	DC-6B	

†Departs Friendship Airport

†Arrives Friendship Airport

a - am Light Face

p - pm Bold Face

NWA QUICK REFERENCE SCHEDULES

ONLY ON NORTHWEST...

2 JETS EACH WAY EVERY DAY BETWEEN
SEATTLE/TACOMA and ANCHORAGE

FROM SEATTLE/TACOMA: 8:00 A.M., 8:00 P.M. DAILY
FROM ANCHORAGE: 10:45 A.M., 11:00 P.M. DAILY★★★★



JET NORTHWEST TO HAWAII ON MIGHTY FAN-JETS

Now 10 Fan-Jets every week between the Pacific Northwest and Honolulu!

COMING SOON: More and better service to Florida on the great new Fan-Jets.

NWA FLORIDA QUICK REFERENCE SCHEDULES

Flight	120	80	700	404	702	428	100	16	710
Equipment	JET	JET	JET	Jet-Prop	Jet-Prop	JET	JET	JET	Jet-Prop
Portland.....PDT Lv		11 50					8 50		
Seattle.....PDT Lv	\$11 30	\$ 1 10					7 40	9 00	
Mpls.-St. Paul.....CST Lv		↔	6 30			12 00			1 00
Milwaukee.....Lv				8 00					
Chicago (O'Hare).....Ar	6 00		8 30	8 29		2 00	2 10	2 24	3 15
Chicago (O'Hare).....CDT Lv	↔		9 15	↔	10 00	↔	↔	↔	3 45
Atlanta.....EST Ar			10 50		11 59				5 44
Atlanta.....Lv			11 25		12 25				6 10
Tampa.....Ar									7 36
Tampa.....Lv									8 05
St. Pet.-Cl'water.....Ar					1 45				
St. Pet.-Cl'water.....Lv					2 10				
Ft. Laud.-Hollyw'd.....Ar									8 53
Miami.....EST Ar			12 51		2 54				9 20

Flight	703	475	707	481	721
Equipment	Jet-Prop	△	JET	JET	Jet-Prop
Miami.....EST Lv	11 25		2 40		4 15
Ft. Laud.-Hollyw'd.....Lv	11 55				4 45
St. Pet.-Cl'water.....Ar	12 42				↓
St. Pet.-Cl'water.....Lv	1 05				5 35
Tampa.....Ar	↓				6 00
Tampa.....Lv					7 24
Atlanta.....Ar	2 33		4 12		7 50
Atlanta.....EST Lv	3 00		4 45		
Chicago (O'Hare).....CDT Ar	5 09	↔	6 22	↔	9 59
Chicago (O'Hare).....Lv	5 35	7 10	7 00	7 40	10 40
Milwaukee.....Ar		7 42		7 50	11 03
Mpls.-St. Paul.....CST Ar	5 54				11 34
Seattle.....PDT Ar			8 50		
Portland.....PDT Ar			10 07		

‡Via Spokane

SCHEDULED TIMES ARE THOSE OBSERVED LOCALLY

Hours From G.M.T (a)	Flight Number	415 F/R	419 F/T	407 F/T	103 F	425 F/R	17 F/R	617 F	205 F/R	433 F/T	21 F/T	611 F	301 F/T	435 F/T	25 F/R	437 F	25-801 F/R	City Code
	Equipment	JET	Electra II	JET	Δ	JET	JET	Δ	JET	Electra II	Electra II	Δ	Electra II	Electra II	JET	Δ	JET	
		Ex. Su.		Ex. Su.		Ex. Sa.		Ex. Su.		Ex. Sa.			Ex. Sa. Su.	Mpls.-St. Paul/Fargo Portion Ex. Sa.	Daily		Ex. Mo. Tu.	
+4	NEW YORK (Idlewild) EDT Lv						B 8 15		B 8 45									IDL
+4	NEW YORK (Newark) EDT Lv										B 8 15							EWR
+5	MIAMI EST Lv																	MIA
+5	Ft. Lauderdale/Hollyw'd. Ar																	FLL
+5	Ft. Lauderdale/Hollyw'd. Lv																	FLL
+5	St. Petersburg/Ci'water. Ar																	PIE
+5	St. Petersburg/Ci'water. Lv																	PIE
+5	Tampa Ar																	TPA
+5	Tampa Lv																	TPA
+5	Atlanta Ar																	ATL
+5	Atlanta EST Lv																	ATL
+4	Baltimore EDT Lv																	BAL
+4	WASHINGTON (Friendship) Lv																	BAL
+4	WASHINGTON (National) Ar																	DCA
+4	Pittsburgh Ar																	PIT
+4	Pittsburgh Lv																	PIT
+4	Cleveland Ar																	CLE
+4	Cleveland EDT Lv																	CLE
+5	DETROIT (Metrop.) EST Ar																	DTW
+5	DETROIT (Metrop.) EST Lv																	DTW
+5	CHICAGO (O'Hare) CST Ar																	ORD
+5	CHICAGO (O'Hare) EST Lv	B 8 00				9 55	L 10 05											ORD
+5	MILWAUKEE Ar			7 15														MKE
+5	MILWAUKEE Lv			S 7 45														MKE
+5	Madison Ar			8 37														MSN
+5	Madison Lv			8 55														MSN
+6	Rochester CST Ar			8 45														RST
+6	Rochester CST Lv			9 00														RST
+6	MPLS.-ST. PAUL Ar	8 09		9 30		10 04												MSP
+6	MPLS.-ST. PAUL Lv		8 45		10 20													FAR
+6	Fargo Ar		9 39		11 30													FAR
+6	Fargo Lv		10 00		11 50													GFK
+6	Grand Forks Ar		10 27															GFK
+6	Grand Forks CST Lv		10 40															YWG
+5	WINNIPEG CDT Ar		12 18															JMS
+6	Jamestown CST Ar																	JMS
+6	Jamestown Lv				12 23													BIS
+6	Bismarck-Mandan Ar				S12 35													BIS
+6	Bismarck-Mandan CST Lv				1 11													BIL
+6	Bismarck-Mandan MST Ar				1 30													BIL
+7	BILLINGS Ar				3 00													BIL
+7	Bozeman Ar				3 47													BZN
+7	Bozeman Lv				4 00													BTM
+7	Butte Ar				4 28													BTM
+7	Butte Lv				4 50													HLN
+7	Helena Ar				5 19													HLN
+7	Helena Lv				5 30													HLN
+7	Great Falls Ar																	GTF
+7	Great Falls Lv																	GTF
+7	Missoula Ar				6 08													MSO
+7	Missoula MST Lv				6 20													MSO
+7	SPOKANE PDT Ar				7 13													GEG
+7	SPOKANE Lv																	YKM
+7	Yakima Ar				7 40		SF 11 55		S12 20									YKM
+7	Yakima Lv								1 15									PDX
+7	PORTLAND Ar								1 25									PDX
+7	PORTLAND Lv								2 15									SEA
+7	SEATTLE-Tacoma Ar				8 55		12 40											SEA
+7	SEATTLE-Tacoma Lv																	PDX
+7	PORTLAND Ar																	PDX
+7	PORTLAND PDT Lv																	HNL
+10	HONOLULU Ar																	HNL
+10	ANCHORAGE Ar																	ANC
+10	ANCHORAGE Lv																	ANC
-9	International Date Line																	
-9	TOKYO Ar																	TYO
-9	TOKYO Lv																	TYO
-9	SEUL Ar																	SEL
-9	SEUL Lv																	OKA
-9	Okinawa Ar																	OKA
-9	Okinawa Lv																	OKA
-8	Taipei Ar																	TPE
-8	Taipei Lv																	TPE
-8	MANILA Ar																	MNL
-8	MANILA Lv																	MNL
-9	HONG KONG (*) Ar																	HKG
-9	HONG KONG (*) Lv																	HKG
	Flight Number	415	419	407	103	425	17	617	205	433	21	611	301	435	25	437	25-801	

Royal Alouha Jet®

FOR EXPLANATION OF REFERENCE MARKS SEE PAGE 14

USE AIR MAIL, AIR PARCEL POST,

SCHEDULED TIMES ARE THOSE OBSERVED LOCALLY

Flight Number	27 F/T	305 F	303 F/T	77 F/R	1 F/R	441 F/R	447 F/R	703 F/T	903 T	903 Freight	217 F/T	453 F/T	229 F/R	475 F	707 F/R	481 F/R	33 F/R	City Code	
Equipment	Electra II	△	Electra II	JET	JET	JET	JET	Electra II	Ex. Su.	Ex. Su.	△	Electra II	JET	△	JET	JET	JET		
			Ex. Sa.						Ex. Su.	Ex. Su.		Ex. Sa.							
NEW YORK (Idlewild) EDT Lv								L 1 00	1 00	S 3 00			D 6 00					D 6 30	IDL
NEW YORK (Newark) EDT Lv	L 12 45																		EWR
MIAMI EST Lv								11 25											MIA
Ft. Lauderdale/Hollyw'd Ar								11 40							2 40				FLL
Ft. Lauderdale/Hollyw'd Lv								11 55											FLL
St. Petersburg/Clearwater Ar								12 42											PIE
St. Petersburg/Clearwater Lv								L 1 05											PIE
Tampa Ar																			TPA
Tampa Lv								2 33											TPA
Atlanta Ar								3 00							4 12				ATL
Atlanta EST Lv														S 4 45					ATL
Baltimore EDT Lv																			BAL
WASHINGTON (Friendship) Lv				L 1 45															DCA
WASHINGTON (National) Lv				L 1 45															PIT
Pittsburgh Ar	10 35		L 12 00																PIT
Pittsburgh Lv	11 45																		CLE
Cleveland Ar	S 12 05																		CLE
Cleveland EDT Lv	12 50																		DTW
DETROIT (Metrop.) EST Ar	1 10																		DTW
DETROIT (Metrop.) EST Lv	1 55			1 55															DTW
CHICAGO (O'Hare) CDT Ar				2 30		SF 3 00	SF 4 45	5 09	2 26	2 26	4 26								ORD
CHICAGO (O'Hare) CDT Lv				2 30				5 35	3 15	3 15	4 55	D 6 25							ORD
MILWAUKEE Ar	2 12								4 23	4 23	6 03								MKE
MILWAUKEE Lv	2 35								5 00	5 00	D 6 25								MKE
Madison Ar									5 10	5 10									MSN
Madison CDT Lv	437								5 50	5 50									MSN
Rochester Ar									6 20	6 20									RST
Rochester CST Lv									6 20	6 20									RST
MPLS.-ST. PAUL Ar	2 44			2 58		3 10	4 54	5 54	6 48	6 48	6 44								MSP
MPLS.-ST. PAUL Lv	S 3 30			D 3 45				D 6 30											FAR
Fargo Ar								7 24	to 59	to 59									FAR
Fargo Lv								7 50	85, 459	85, 459									GFK
Grand Forks Ar																			GFK
Grand Forks CST Lv																			YWG
WINNIPEG CDT Ar																			JMS
Jamestown CST Lv																			BIS
Jamestown Lv																			BIL
Bismarck-Mandan Ar																			BIL
Bismarck-Mandan CST Lv																			BIL
BILLINGS MST Ar																			BIL
BILLINGS Lv	5 25																		BIL
Bozeman Ar																			BZN
Bozeman Lv																			BZN
Butte Ar																			BTM
Butte Lv																			BTM
Helena Ar																			HLN
Helena Lv																			HLN
Great Falls Ar																			GTF
Great Falls Lv	D 6 10																		GTF
Missoula Ar																			MSO
Missoula MST Lv																			MSO
SPOKANE PDT Ar	7 30																		GEG
SPOKANE Lv	8 05																		YKM
Yakima Ar	8 46																		YKM
Yakima Lv	9 00																		PDX
PORTLAND Ar																			PDX
PORTLAND Lv																			SEA
SEATTLE-Tacoma Ar	9 30																		SEA
SEATTLE-Tacoma Lv																			SEA
PORTLAND PDT Lv	to 85																		SEA
HONOLULU Ar																			PDX
ANCHORAGE Ar																			HNL
ANCHORAGE Lv																			ANC
International Date Line																			ANC
TOKYO Ar																			TYO
TOKYO Lv																			TYO
SEOUL Ar																			SEL
Seoul Okinawa Ar																			SEL
Okinawa Ar																			OKA
Okinawa Lv																			OKA
Taipei Ar																			TPE
Taipei Lv																			TPE
MANILA Ar																			MNL
MANILA Lv																			MNL
HONG KONG (*) Ar																			HKG
HONG KONG (*) Lv																			HKG
Flight Number	27	305	303	77	7-9	441	447	703	903	903	217	453	229	475	707	481	33		

FOR EXPLANATION OF REFERENCE MARKS SEE PAGE 14

SCHEDULED TIMES ARE THOSE OBSERVED LOCALLY

Flight Number	59 F/T	487 F/T	307 F	309 F	85 F/T	235 F/R	459 F	311 F/T	315 F	491 F/T	721 F/T	11 F/R	609 F	603 F/T	345 F/T	45 F/T	919 C	999	
Equipment	Electra II	Electra II	△	△	Electra II	JET	△	Electra II	△	Electra II	Electra II	JET	△	Electra II	Electra II	△	Coach Freight	Cargo Only	City Code
NEW YORK (Idlewild) EDT Lv						D 7 45													IDL
NEW YORK (Newark) . EDT Ar	S 5 00																		EWR
MIAMI EST Lv											4 15								MIA
Ft. Lauderdale-Hollyw'd . . . Ar											4 30								FLL
Ft. Lauderdale-Hollyw'd . . . Lv											4 45								FLL
St. Petersburg-Ci'water . . . Ar											5 35								TPA
St. Petersburg-Ci'water . . . Lv											6 00								TPA
Tampa Ar											6 24								ATL
Tampa Lv											7 50								ATL
Atlanta Ar																			ATL
Atlanta EST Lv																			ATL
Baltimore EDT Lv																			BAL
WASHINGTON (Friendship) Lv																			BAL
WASHINGTON (National) . . Ar																			DCA
Pittsburgh Ar																			PIT
Pittsburgh Lv																			PIT
Cleveland Ar																			CLE
Cleveland EST Lv																			CLE
DETROIT (Metrop.) Ar																			CLE
DETROIT (Metrop.) EST Lv																			CLE
CHICAGO (O'Hare) CDT Ar																			ORD
CHICAGO (O'Hare) Lv																			ORD
MILWAUKEE Ar																			MKE
MILWAUKEE Lv																			MKE
Madison Ar																			MSN
Madison CDT Lv																			MSN
Rochester Ar																			RST
Rochester CDT Lv																			RST
Rochester Ar																			RST
Rochester CDT Lv																			RST
MPLS.-ST. PAUL Ar																			MSP
MPLS.-ST. PAUL Lv																			MSP
Fargo Ar																			FAR
Fargo CDT Lv																			FAR
Grand Forks Ar																			GFK
Grand Forks CDT Lv																			GFK
Winnipeg Ar																			YWG
Winnipeg CDT Lv																			YWG
Jamestown Ar																			JMS
Jamestown CDT Lv																			JMS
Bismarck-Mandan Ar																			BIS
Bismarck-Mandan CDT Lv																			BIS
BILLINGS Ar																			BIL
BILLINGS MST Ar																			BIL
Bozeman Ar																			BZN
Bozeman MST Ar																			BZN
Butte Ar																			BTM
Butte MST Ar																			BTM
Helena Ar																			HLN
Helena MST Ar																			HLN
Great Falls Ar																			GTF
Great Falls MST Ar																			GTF
Missoula Ar																			MSO
Missoula MST Ar																			MSO
SPOKANE Ar																			GEG
SPOKANE PDT Ar																			GEG
Yakima Ar																			YKM
Yakima MST Ar																			YKM
PORTLAND Ar																			PDX
PORTLAND PDT Ar																			PDX
HONOLULU Ar																			PNI
SEATTLE-Tacoma Ar																			SEA
SEATTLE-Tacoma EST Ar																			SEA
SEATTLE-Tacoma Lv																			SEA
PORTLAND Ar																			PDX
PORTLAND EST Ar																			PDX
HONOLULU Ar																			PNI
ANCHORAGE Ar																			ANC
ANCHORAGE EST Ar																			ANC
ANCHORAGE Lv																			ANC
International Date Line																			
TOKYO Ar																			TYO
TOKYO EST Ar																			TYO
TOKYO Lv																			TYO
SEUL Ar																			SEL
SEUL EST Ar																			SEL
SEUL Lv																			SEL
Okinawa Ar																			OKA
Okinawa EST Ar																			OKA
Okinawa Lv																			OKA
Taipei Ar																			TPE
Taipei EST Ar																			TPE
Taipei Lv																			TPE
MANILA Ar																			MNL
MANILA EST Ar																			MNL
MANILA Lv																			MNL
HONG KONG (*) Ar																			HKG
HONG KONG (*) EST Ar																			HKG
HONG KONG (*) Lv																			HKG

FOR EXPLANATION OF REFERENCE MARKS SEE PAGE 14

NWA EASTBOUND Complete Eastbound Schedules

SCHEDULED TIMES ARE THOSE OBSERVED LOCALLY

Hours From G.M.T (a)	Flight Number	306 F	310 F/T	418 F/T	420 F	316 F	214 F/R	906 T	906 T	428 F/R	216 F/R	12 F/R	100 F/R	16 F/R	710 F/T	800-16 F/R	218 F/T	312 F/T	City Code
Equipment	△	Electra II	Electra II	△	△	△	Freight △	Freight △	△	JET	JET	JET	JET	JET	Electra II	JET	△	Electra II	City Code
Equipment	△	Ex. Sa.	Mpls.-St. Paul/Chicago Portion Ex. Sa.				Ex. Fr. Sa. Su.	Ex. Fr. Sa. Su.							Daily	Ex. Mo. Tu.		Ex. Sa.	City Code
-9	HONG KONG (*)	Lv																	HKG
-8	MANILA	Lv																	MNL
-8	Taipei	Ar																	TPE
-8	Taipei	Lv																	TPE
-9	Okinawa	Ar																	OKA
-9	Okinawa	Lv																	OKA
-9	SEOUL	Lv																	SEL
-9	TOKYO	Ar																	TYO
-9	TOKYO	Lv																	TYO
	International Date Line																		
+10	ANCHORAGE	Ar																	ANC
+10	ANCHORAGE	Lv																	ANC
+10	HONOLULU	Lv																	HNL
+7	PORTLAND	PDT Ar										\$ 11.00							PDX
+7	PORTLAND	Lv										4.50							PDX
+7	SEATTLE-Tacoma	Ar																	SEA
+7	SEATTLE-Tacoma	Lv																	PDX
+7	PORTLAND	Ar																	YKM
+7	PORTLAND	Lv																	YKM
+7	Yakima	Ar																	YKM
+7	Yakima	Lv																	YKM
+7	SPOKANE	Ar																	GEG
+7	SPOKANE	PDT Lv																	MSP
+7	Missoula	MST Ar																	MSP
+7	Missoula	Lv																	MSP
+7	Great Falls	Ar																	GTF
+7	Great Falls	Lv																	GTF
+7	Helena	Ar																	HLN
+7	Helena	Lv																	HLN
+7	Butte	Ar																	BTM
+7	Butte	Lv																	BTM
+7	Bozeman	Ar																	BZN
+7	Bozeman	Lv																	BZN
+7	BILLINGS	Ar																	BIL
+7	BILLINGS	MST Lv																	BIL
+6	Bismarck-Mandan	CST Ar																	BIS
+6	Bismarck-Mandan	Lv																	BIS
+6	Jamestown	Ar																	JMS
+6	Jamestown	Lv																	JMS
+6	WINNIPEG	CDT Lv																	YWG
+6	Grand Forks	CST Ar																	GFK
+6	Grand Forks	Lv																	GFK
+6	Fargo	Ar																	FAR
+6	Fargo	Lv																	FAR
+6	MPLS.-ST. PAUL	Ar																	MSP
+6	MPLS.-ST. PAUL	Lv																	MSP
+6	Rochester	Ar																	RST
+6	Rochester	CST Lv																	RST
+6	Madison	Ar																	MSN
+6	Madison	CDT Lv																	MSN
+6	MILWAUKEE	Ar																	MKE
+6	MILWAUKEE	Lv																	MKE
+5	CHICAGO (O'Hare)	Ar																	ORD
+5	CHICAGO (O'Hare)	CDT Lv																	ORD
+5	DETROIT (Metrop.)	EST Ar																	DTW
+5	DETROIT (Metrop.)	EST Lv																	DTW
+4	Cleveland	Ar																	CLE
+4	Cleveland	EDT Lv																	CLE
+4	Pittsburgh	Ar																	PIT
+4	Pittsburgh	Lv																	PIT
+4	WASHINGTON (National)	Ar																	DCA
+4	WASHINGTON (Friendship)	Ar																	BAL
+4	WASHINGTON (Friendship)	EDT Lv																	BAL
+5	Atlanta	EST Ar																	ATL
+5	Atlanta	Lv																	ATL
+5	Tampa	Ar																	TPA
+5	Tampa	Lv																	TPA
+5	St. Petersburg/Clearwater	Ar																	PIE
+5	St. Petersburg/Clearwater	Lv																	PIE
+5	Ft. Lauderdale/Hollywood	Ar																	FLL
+5	Ft. Lauderdale/Hollywood	Lv																	FLL
+5	MIAMI	EST Ar																	MIA
+4	NEW YORK (Newark)	EDT Ar																	EWR
+4	NEW YORK (Idlewild)	EDT Ar																	IDL

FOR EXPLANATION OF REFERENCE MARKS SEE PAGE 14

USE AIR MAIL, AIR PARCEL POST,

SCHEDULED TIMES ARE THOSE OBSERVED LOCALLY

Flight Number	444 F	318 F	602 F/T	22 F/T	456 F/T	908 T	908 T	476 F/R	104 F	604 F	54 F/T	70 F/T	482 F/T	230 F/R	484 F/T	486 F/T	912 C	608 F	40 F/T	City Code
Equipment	△	△	Electra II	Electra II	Electra II	Freight △	△	JET	△	△	Electra II	Electra II	Electra II	JET	Electra II	△	Coach Freight △	△	△	City Code
HONG KONG (*)																				HKG
MANILA																				MNL
Taipei																				TPE
Taipei																				TPE
Okinawa																				OKA
Okinawa																				OKA
SEoul																				SEL
TOKYO																				TYO
TOKYO																				TYO
International Date Line																				ANC
ANCHORAGE																				ANC
ANCHORAGE																				ANC
HONOLULU																				HNL
PORTLAND																				PDX
PORTLAND																				PDX
SEATTLE-Tacoma																				SEA
SEATTLE-Tacoma			B 7 00								8 55	10 50								PDX
PORTLAND																				PDX
PORTLAND				B 7 00																PDX
Yakima									9 05		9 28									YKM
Yakima											9 40									YKM
SPOKANE											10 20									GEG
SPOKANE																				MSO
Missoula																				MSO
Missoula																				MSO
Great Falls																				GTF
Great Falls																				GTF
Helena																				HLN
Helena																				HLN
Butte																				BTM
Butte																				BTM
Bozeman																				BZN
Bozeman																				BZN
BILLINGS																				BIL
BILLINGS																				BIL
Bismarck-Mandan																				BIS
Bismarck-Mandan																				BIS
Jamestown																				JMS
Jamestown																				JMS
WINNIPEG																				YWG
WINNIPEG																				YWG
Grand Forks																				GFK
Grand Forks																				GFK
Fargo																				FAR
Fargo																				FAR
MPLS.-ST. PAUL																				MSP
MPLS.-ST. PAUL																				MSP
Rochester																				RST
Rochester																				RST
Madison																				MSN
Madison																				MSN
MILWAUKEE																				MKE
MILWAUKEE																				MKE
CHICAGO (O'Hare)																				ORD
CHICAGO (O'Hare)																				ORD
DETROIT (Metrop.)																				DTW
DETROIT (Metrop.)																				DTW
Cleveland																				CLE
Cleveland																				CLE
Pittsburgh																				PIT
Pittsburgh																				PIT
WASHINGTON (National)																				DCA
WASHINGTON (National)																				DCA
WASHINGTON (Friendship)																				BAL
WASHINGTON (Friendship)																				BAL
Baltimore																				BAL
Baltimore																				BAL
Atlanta																				ATL
Atlanta																				ATL
Tampa																				TPA
Tampa																				TPA
St. Petersburg/Clearwater																				PIE
St. Petersburg/Clearwater																				PIE
Fl. Lauderdale/Hollyw'd																				FLL
Fl. Lauderdale/Hollyw'd																				FLL
MIAMI																				MIA
MIAMI																				MIA
NEW YORK (Newark)																				EWR
NEW YORK (Newark)																				EWR
NEW YORK (Idlewild)																				IDL
NEW YORK (Idlewild)																				IDL
Flight Number	444	318	602	22	456	908	908	476	104	604	54	70	482	230	484	486	912	608	40	

FOR EXPLANATION OF REFERENCE MARKS SEE PAGE 14

SCHEDULED TIMES ARE THOSE OBSERVED LOCALLY

Flight Number	612 F	10 F/R	616 F	707 F/R	30 F/R	120 F/R	300 F/T	302 F	304 F/T	408 F/T	208 F/R	700 F/R	404 F/T	80 F/R	414 F/R	58 F/T	412 F	702 F/T	City Code
Equipment	△	JET	△	JET	JET	JET	Electra II	△	Electra II	Electra II	JET	JET	Electra II	JET	JET	Electra II	△	Electra II	
HONG KONG (*)																			HKG
MANILA																			MNL
Taipei																			TPE
Taipei																			TPE
Okinawa																			OKA
Okinawa																			OKA
SEOUL																			SEL
TOKYO																			TYO
TOKYO																			TYO
International Date Line																			
ANCHORAGE																			ANC
ANCHORAGE																			ANC
HONOLULU		L 10 45																	HNL
PORTLAND		4 35																	PDX
PORTLAND					9 40														PDX
SEATTLE-Tacoma					10 14														SEA
SEATTLE-Tacoma																			SEA
PORTLAND																			PDX
PORTLAND																			PDX
Yakima																			YKM
Yakima																			YKM
SPOKANE																			GEG
SPOKANE																			GEG
Missoula																			MSO
Missoula																			MSO
Great Falls																			GTF
Great Falls																			GTF
Helena																			HLN
Helena																			HLN
Butte																			BTM
Butte																			BTM
Bozeman																			BZN
Bozeman																			BZN
BILLINGS																			BIL
BILLINGS																			BIL
Bismarck-Mandan																			BIS
Bismarck-Mandan																			BIS
Jamestown																			JMS
Jamestown																			JMS
Winnipeg																			WYG
Winnipeg																			WYG
Grand Forks																			GFK
Grand Forks																			GFK
Fargo																			FAR
Fargo																			FAR
MPLS.-ST. PAUL																			MSP
MPLS.-ST. PAUL																			MSP
Rochester																			RST
Rochester																			RST
Madison																			MSN
Madison																			MSN
MILWAUKEE																			MKE
MILWAUKEE																			MKE
CHICAGO (O'Hare)																			ORD
CHICAGO (O'Hare)																			ORD
DETROIT (Metrop.)																			DTW
DETROIT (Metrop.)																			DTW
Cleveland																			CLE
Cleveland																			CLE
Pittsburgh																			PIT
Pittsburgh																			PIT
WASHINGTON (National)																			DCA
WASHINGTON (National)																			DCA
Baltimore																			BAL
Baltimore																			BAL
Atlanta																			ATL
Atlanta																			ATL
Tampa																			TPA
Tampa																			TPA
St. Petersburg-Clearwater																			PIE
St. Petersburg-Clearwater																			PIE
Ft. Lauderdale-Hollywood																			FLL
Ft. Lauderdale-Hollywood																			FLL
MIAMI																			MIA
MIAMI																			MIA
NEW YORK (Newark)																			EWR
NEW YORK (Newark)																			EWR
NEW YORK (Idlewild)																			IDL
NEW YORK (Idlewild)																			IDL
Flight Number	612	10	616	707	30	120	300	302	304	408	208	700	404	80	414	58	412	702	

FOR EXPLANATION OF REFERENCE MARKS SEE PAGE 14

SCHEDULED TIMES ARE THOSE OBSERVED LOCALLY

Hours From G.M.T (a)	Flight Number	4-8 F/Y	8-10 F/Y	6 F/Y	6-10 F/Y	4-6 F/Y	6 Y	6-10 F/Y	2-8 F/Y	8 Y	8-10 F/Y	4-6 F/Y	6 Y	6-10 F/Y	4-8 Y	8 F/Y	8-10 F/Y	2-6 F/Y	6 Y	6-10 F/Y	998	Cargo Only	City Code	
	Equipment	JET	JET	JET	JET	JET	△/JET	JET	JET	△/JET	JET	JET	△/JET	JET	△	JET	JET	JET	△/JET	JET	△			
		Su.	Su.	Mo.	Mo.	Tu.	Tu.	Tu.	We.	We.	We.	Th.	Th.	Th.	Fr.	Fr.	Fr.	Sa.	Sa.	Sa.	Su.	△		
-9	HONG KONG (*)			4 35	6	4	5 00	6	2	10 30	8	4	4 00	6	4	2 00	8	2	5 05	6			HKG	
-8	MANILAI						9 00		1 40									1 40					MNL	
-8	Taipei						11 45																TPE	
-8	Taipei						12 45																	
-9	Okinawa	2 00							4 45			2 00			2 25				4 45					OKA
-9	Okinawa	4 00							5 30			4 00			4 55				5 30					OKA
-9	SEOUL	4 45		3 30		4 45			7 40	3 30		4 45			5 30		3 30		7 40		3 30			SEL
-9	TOKYO	6 55		5 20		6 55			8	6 20		6 55			9 00		5 20		7 40		6			TYO
-9	TOKYO	9 30	9 30	9 30	9 30	9 30	9 30	9 30	9 30	9 30	9 30	9 30	9 30	9 30	9 30	9 30	9 30	9 30	9 30	9 30	9 30	12 30		TYO
+10	ANCHORAGE	8 55	8 55	8 55	8 55	8 55	8 55	8 55	8 55	8 55	8 55	8 55	8 55	8 55	8 55	8 55	8 55	8 55	8 55	8 55	8 55	4 20		ANC
+10	ANCHORAGE	L 10 25	10 F/R	L 10 25	10 F/R	L 10 25	L 10 25	10 F/R	F/R	L 10 25	10 F/R	F/R	L 10 25	10 F/R	L 10 25	10 F/R	F/R	L 10 25	F/R	L 10 25	10 F/R	5 45		ANC
+10	HONOLULU	M	M	M	M	M	M	M	M	M	M	M	M	M	M	M	M	M	M	M	M	4 20		HNL
+7	PORTLAND																					1 35		PDX
+7	SEATTLE-Tacoma																					1 35		PDX
+7	SEATTLE-Tacoma																					5 35		SEA
+7	SEATTLE-Tacoma																							SEA
+7	PORTLAND																							PDX
+7	Yakima																							YKM
+7	Yakima																							YKM
+7	SPOKANE																							GEG
+7	SPOKANE																							MSO
+7	SPOKANE																							MSO
+7	Helena																							HLN
+7	Helena																							HLN
+7	Butte																							BTM
+7	Butte																							BTM
+7	Bozeman																							BZN
+7	Bozeman																							BZN
+7	BILLINGS																							BIL
+7	BILLINGS																							BIL
+6	Bismarck-Mandan																							BIS
+6	Bismarck-Mandan																							BIS
+6	Jamestown																							JMS
+6	Jamestown																							JMS
+5	WINNIEG																							YWG
+6	Grand Forks																							GFK
+6	Grand Forks																							GFK
+6	Fargo																							FAR
+6	Fargo																							FAR
+6	MPLS.-ST. PAUL																							MSP
+6	MPLS.-ST. PAUL																							RST
+6	Rochester																							RST
+6	Rochester																							MSN
+5	Madison																							MSN
+5	Madison																							MKE
+5	MILWAUKEE																							MKE
+5	MILWAUKEE																							MKE
+5	CHICAGO (O'Hare)			Mo. 8 56		Tu. 8 56		Tu. 8 56		Th. 8 56		Th. 8 56		Th. 8 56				Sa. 8 56		Sa. 8 56		1 05		ORD
+5	CHICAGO (O'Hare)			Mo. 9 35		Tu. 9 35		Tu. 9 35		Th. 9 35		Th. 9 35		Th. 9 35				Sa. 9 35		Sa. 9 35		2 30		ORD
+5	DETROIT (Metrop.)																							DTW
+5	DETROIT (Metrop.)																							DTW
+4	Cleveland																							CLE
+4	Cleveland																							CLE
+4	Pittsburgh																							PIT
+4	Pittsburgh																							PIT
+4	WASHINGTON (National)																							DCA
+4	WASHINGTON (National)																							DCA
+4	WASHINGTON (Friendship)																							BAL
+4	WASHINGTON (Friendship)																							BAL
+5	Atlanta																							ATL
+5	Atlanta																							ATL
+5	Tampa																							TPA
+5	Tampa																							TPA
+5	St. Petersburg/Clearwater																							PIE
+5	St. Petersburg/Clearwater																							PIE
+5	Ft. Lauderdale/Hollywood																							FLL
+5	Ft. Lauderdale/Hollywood																							FLL
+5	MIAMI																							MIA
+4	NEW YORK (Newark)																							EWR
+4	NEW YORK (Newark)																							EWR
+4	NEW YORK (Idlewild)																							IDL
	Flight Number	4-8	8-10	6	6-10	4-6	6	6-10	2-8	8	8-10	4-6	6	6-10	4-8	8	8-10	2-6	6	6-10	998			

FOR EXPLANATION OF REFERENCE MARKS SEE PAGE 14

NWA DOMESTIC FARES

DOMESTIC ONE-WAY FARES

Plus tax where applicable.
(fares not referenced are via propeller flights only)

All fares in U.S. dollars.

ATLANTA		BALTIMORE		BILLINGS		BISMARCK		BOZEMAN		BUTTE		CHICAGO		CLEVELAND		DETROIT		FARGO	
First Class	Coronation Coach	First Class	Coronation Coach	First Class	Coronation Coach	First Class	Coronation Coach	First Class	Coronation Coach	First Class	Coronation Coach	First Class	Coronation Coach	First Class	Coronation Coach	First Class	Coronation Coach	First Class	Coronation Coach
126.70	99.60	120.55	92.70	31.00	25.00														
99.95	75.90	93.75	72.10																
137.00		129.80		13.00		40.00													
141.15		134.95		18.00		44.00		9.00											
47.25	33.65	43.70	39.95	81.40	65.95	53.60	42.25	90.65											
J 50.35	40.35	25.00	19.60	99.95	77.25	73.15	56.65	109.20											
		32.10	24.85	94.80	72.10	66.95	52.55	104.05											
		J 34.20	J 28.50	44.00	35.00	17.00	15.45	53.00											
89.65	67.90	80.35	61.80	169.95	128.90	143.20	105.20	179.25										132.90	97.20
46.20	34.40																		
J 49.30	J 39.60																		
94.80	71.45	84.25	65.45	47.65	38.00	21.15	18.15	56.90										8.40	8.00
140.10	107.85	132.90	102.00	15.70	14.45	43.00	34.00	25.20										56.00	44.00
141.15		134.95		18.00		44.00		9.00										57.00	
32.70	23.50	17.50	13.50	38.00	30.00	11.00	10.00	47.00										10.00	
57.65	43.36	51.20	41.75	75.20	69.75	47.40	40.20	84.50										46.65	28.00
46.20	34.40			169.95	128.90	143.20	105.20	179.25										132.90	97.20
J 49.30	J 39.60	46.45	35.90	77.25	60.80	50.50	40.20	87.55										37.10	29.90
55.75	42.50																		
J 59.90	J 50.20																		
71.70	57.15	64.55	50.65	58.00	45.00	31.00	26.00	67.00										18.00	
J 76.90	J 63.60	J 69.70	J 58.40	25.00	20.00	52.00	45.00	16.00										56.00	51.00
149.35	111.95	143.20	108.15	125.70	97.85	98.90	76.25	136.00										88.60	65.00
		16.55	13.50	108.15	83.45	81.40	62.85	118.45										36.30	29.60
166.40	120.55	166.15	111.35	54.00	41.00	81.00	62.00	45.00										58.00	52.80
J176.75	J146.80	J176.45	J137.25	37.00	29.00	63.00	50.00	28.00										94.00	72.00
69.25	52.50	61.25	50.65	63.90	51.50	37.10	34.05	74.20										23.70	19.60
71.70	57.15	64.55	50.65	58.00	45.00	31.00	26.00	67.00										18.00	15.75
J 76.90	J 63.66	J 69.70	J 55.80	157.60	119.75	130.85	96.05	167.90										68.00	52.80
34.15	27.60																	120.55	88.05
J 36.25	J 30.05	6.00	5.50	120.55	92.70	93.75	72.10	129.80										80.35	61.80
166.40	120.55	166.15	111.35	54.00	41.00	81.00	62.00	45.00										97.85	74.00
J176.75	J146.80	J176.45	J137.25	37.00	29.00	63.00	50.00	28.00										1120.30	91.00
160.70	119.15	163.60	111.25															96.85	60.00
J170.00	J134.65	J162.90	J123.10	157.60	119.75	130.85	96.05	167.90										1106.75	75.00
34.15	27.60																	120.55	88.05
J 36.25	J 30.05	6.00	5.50	120.55	92.70	93.75	72.10	129.80										80.35	61.80
109.55	84.60	99.00	74.60	62.40		35.90		71.65										22.05	18.00
J116.50	J 95.00	J102.20	J 78.50																
165.85	120.55	158.80	112.40	49.00	38.00	75.00	59.75	39.00										88.00	68.00

FT. LAUDERDALE		GRAND FORKS		GREAT FALLS		HELENA		JAMESTOWN		MADISON		MIAMI		MILWAUKEE		MINNEAPOLIS		MISSOULA		NEW YORK		
First Class	Coronation Coach	First Class	Coronation Coach	First Class	Coronation Coach	First Class	Coronation Coach	First Class	Coronation Coach	First Class	Coronation Coach	First Class	Coronation Coach	First Class	Coronation Coach	First Class	Coronation Coach	First Class	Coronation Coach	First Class	Coronation Coach	
138.05	100.75	99.70	47.05																			
182.35	137.15	194.40	141.40																			
136.00	100.05	14.30	13.00	50.00	39.00	51.00																
100.65	73.20	39.15	31.65	87.55	68.00	88.60		40.20	31.95													
96.55	71.80	138.05	100.75	182.35	137.15	184.40		136.00	100.05													
J103.80	J 85.90	42.25	33.95	89.65	69.05	91.70		43.30	34.25	100.65	73.20	96.55	71.80	J103.80	J 85.90							
114.60	86.45	23.00	19.50	70.00	53.00	72.00		24.00	20.00	19.45	16.20	114.60	86.45	21.35	19.05							
J122.90	J101.55	69.00	54.00	16.00	14.00	12.00		59.00	46.00	J122.90	J101.55	J122.90	J101.55	J 21.15	J 21.15							
191.60	141.25	89.50	69.40	138.05	106.10	140.10		91.70	71.10	96.85	76.25	191.60	141.25	99.95	76.25	79.00	62.85					
		73.15	57.15	121.55	91.70	122.60		74.20	57.70	56.50	44.50	51.70	40.85	51.70	40.85	69.80	55.60	148.35	112.30			
204.25	149.85	97.70	75.55	45.50	34.00	40.00		88.00	68.00	39.05	31.50	204.25	149.85	128.15	86.90	111.25	83.45	33.00	26.00	176.60	112.45	
J217.70	J181.40	28.85	23.90	76.25	73.30	73.30		29.90	24.75	126.70	86.65	J217.70	J181.40	J135.40	J105.45	J117.45	J 91.95			1186.90	J145.10	
110.80	81.80	23.00	19.50	70.00	53.00	72.00		24.00	20.00	15.40	12.65	110.80	81.80	18.10	16.25	7.95	7.30	86.55	70.10	66.45	52.85	
114.60	86.45									19.45	16.20	114.60	86.45	J122.90	J101.55	J 21.15	J 21.15	79.00	62.85	69.80	55.60	
J122.90	J101.55	125.70	91.60	171.00	128.00	172.05		123.60	90.90	88.60	64.05	J122.90	J101.55	J 21.15	J 21.15	J 21.15	J 21.15	79.00	62.85	J 74.95	J 60.75	
17.05	14.75													17.05	14.75	85.60	62.65	102.65	77.30	180.25	132.10	
J 19.15	J 16.80	84.25	65.45	132.90	102.00	134.95		86.55	66.95	J 19.15	J 16.80	J 19.15	J 16.80	J 75.75	J 75.75	J109.90	J 91.50					
204.25	149.85	97.70	75.55	45.50	34.00	40.00		88.00	68.00	126.70	86.65	204.25	149.85	128.15	86.90	111.25	83.45	33.00	26.00	176.60	112.45	
J27.70	J181.40	80.45	62.20	21.65	23.00	23.00		70.00	54.25	108.15	83.45	J217.70	J181.40	J135.40	J105.45	J117.45	J 91.95			1186.90	J145.10	
204.25	149.85																					
J213.10	J170.25	125.70	91.60	171.00	128.00	172.05		123.60	90.90	88.60	64.05	J213.10	J170.25	J 14.75	85.60	62.65	102.65	77.30	180.25	132.10		
17.05	14.75													J 19.15	J 16.80	J 75.75	J 75.75	J109.90	J 91.50			
J 19.15	J 16.80	84.25	65.45	132.90	102.00	134.95		86.55	66.95	51.20	41.75	J 19.15	J 16.80	J 75.75	J 75.75	J109.90	J 91.50			143.20	108.15	
147.90	112.75	14.75	13.35	74.45		76.15		29.05		53.90	45.00	147.90	112.75	57.00	47.30	39.60	34.40	83.75			92.00	68.00
J150.00	J114.80									J150.00												

INTERNATIONAL FARES NWA

ALASKA FARES

HAWAII FARES

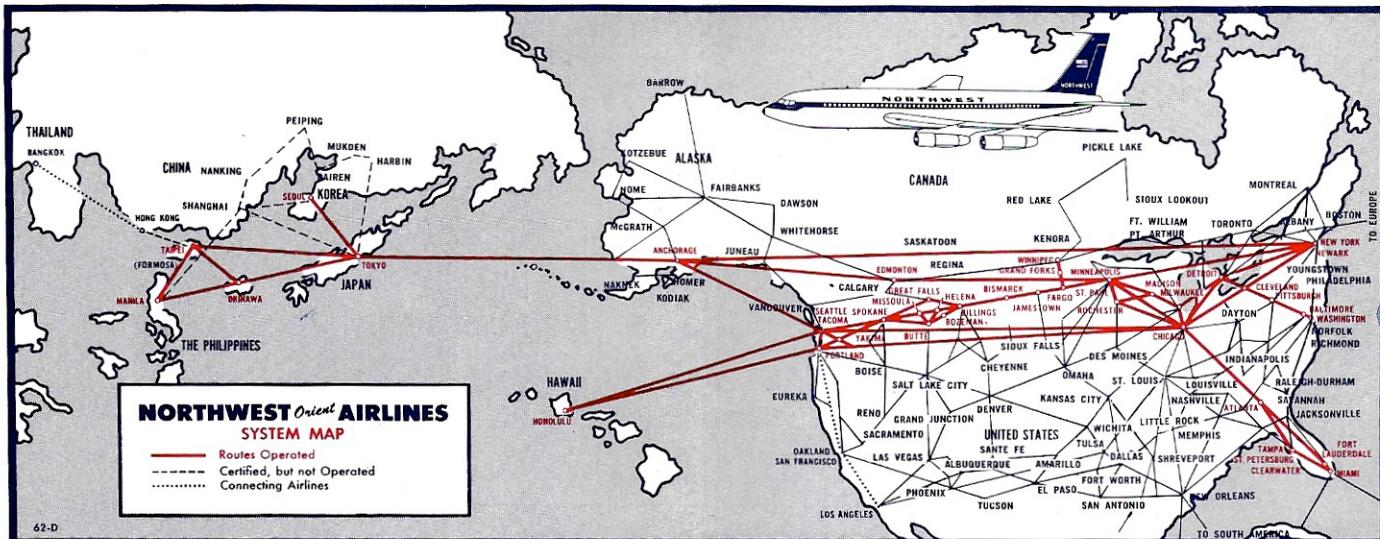
ANCHORAGE						Between and		HONOLULU													
First Class		Tourist				Jet		Prop		First Class						Tourist					
One Way	Round Trip	One Way	Round Trip	One Way	Round Trip	One Way	Round Trip	Jet	Prop	Normal		Excursion		Normal		Excursion					
One Way	Round Trip	One Way	Round Trip	One Way	Round Trip	One Way	Round Trip	One Way	Round Trip	One Way	Round Trip	One Way	Round Trip	One Way	Round Trip	One Way	Round Trip				
311.85	598.70	291.20	557.40	249.80	499.60	209.95	419.90	—	—	328.55	639.10	319.90	620.60	595.30	659.30	250.60	501.20	241.35	482.70	458.30	439.90
311.55	598.10	290.95	556.90	241.25	482.50	200.75	401.50	—	—	354.45	690.90	344.15	670.30	647.90	627.30	270.25	540.50	244.35	488.70	506.50	454.70
—	—	178.80	332.60	—	—	130.40	260.80	—	—	—	—	232.00	446.00	—	403.00	—	174.00	348.00	—	—	314.00
—	—	205.80	386.60	—	—	151.40	302.80	—	—	—	—	259.00	500.00	—	457.00	—	195.00	390.00	—	—	356.00
270.50	516.00	252.95	480.90	209.45	418.90	176.30	352.60	—	—	313.40	608.80	306.15	594.30	565.70	551.30	238.45	476.90	219.90	439.00	442.80	405.80
293.40	561.80	273.90	522.60	227.45	454.90	191.95	383.90	—	—	336.30	654.60	327.00	636.00	611.50	593.00	236.40	512.90	235.55	471.10	478.80	433.10
289.30	553.60	269.70	514.40	224.30	448.80	187.25	374.50	—	—	332.20	646.40	327.80	627.80	603.30	584.80	233.30	506.60	230.85	461.70	472.60	427.80
352.80	680.60	329.05	633.10	285.40	570.80	239.25	478.50	—	—	358.20	698.40	347.90	677.80	644.90	624.90	273.10	546.20	262.65	525.30	503.70	480.70
—	—	170.30	315.60	—	—	123.40	246.80	—	—	—	—	223.50	429.00	—	386.00	—	163.70	327.40	—	—	300.00
213.30	401.60	197.85	370.70	165.75	331.50	142.55	285.10	—	—	—	—	—	—	—	—	—	—	—	—	—	—
—	—	231.50	478.00	—	—	176.35	352.10	—	—	—	—	—	—	—	—	—	—	—	—	—	—
352.80	680.60	329.05	633.10	285.40	570.80	239.25	478.50	—	—	358.20	698.40	347.90	677.80	644.90	624.90	273.10	546.20	262.65	525.30	503.70	480.70
270.50	516.00	252.95	480.90	209.45	418.90	176.30	352.60	—	—	—	—	—	—	—	—	—	—	—	—	—	—
252.55	480.10	236.05	447.10	195.35	391.30	172.85	345.70	—	—	—	—	—	—	—	—	—	—	—	—	—	—
—	—	157.80	290.60	—	—	115.40	230.80	—	—	—	—	—	—	—	—	—	—	—	—	—	—
322.00	619.00	301.40	577.80	249.10	498.20	201.85	403.70	—	—	364.90	711.80	354.60	691.20	668.80	648.20	278.10	556.20	245.45	490.90	522.20	456.90
301.35	577.70	281.75	538.50	233.55	466.70	195.50	391.00	—	—	342.30	666.60	333.00	648.00	624.15	608.50	261.90	521.80	242.15	484.50	490.70	443.80
148.50	272.00	137.20	249.40	114.30	228.60	87.70	195.40	—	—	178.00	358.00	178.00	338.00	295.00	338.00	133.00	266.00	133.00	266.00	—	—
—	—	240.20	455.40	—	—	176.05	352.10	—	—	—	—	—	—	—	—	—	—	—	—	—	—
337.90	650.80	315.20	605.40	275.35	550.70	230.10	460.20	—	—	344.40	670.80	334.10	650.20	618.10	598.10	262.75	525.50	252.25	503.50	433.00	460.50
188.15	361.30	174.75	324.50	146.35	292.70	127.75	255.50	—	—	—	—	—	—	—	—	—	—	—	—	—	—
135.10	245.20	124.60	224.60	104.00	208.00	89.40	178.80	—	—	178.00	338.00	178.00	338.00	295.00	338.00	133.00	266.00	133.00	266.00	—	—
158.20	304.40	150.20	296.60	124.15	248.30	101.30	213.50	—	—	—	—	—	—	—	—	—	—	—	—	—	—
337.90	650.80	315.20	605.40	275.35	550.70	230.10	460.20	—	—	344.40	670.80	334.10	650.20	618.10	598.10	262.75	525.50	252.25	503.50	433.00	460.50
311.55	598.10	290.95	556.90	241.25	482.50	200.75	401.50	—	—	354.45	690.90	344.15	670.30	647.90	627.30	270.25	540.50	244.35	488.70	506.50	454.70
—	—	136.90	248.80	—	—	99.70	199.40	—	—	—	—	190.10	362.20	—	319.20	—	143.30	286.60	—	—	252.60

All Fares and Charges Listed in U.S. Dollars Plus Tax Where Applicable

INTERNATIONAL JET FARES

BANGKOK						HONG KONG						Between and		MANILA				OKINAWA				SAIGON			
First Class		Economy				First Class		Economy				Jet	Prop	First Class		Economy		First Class		Economy		First Class		Economy	
One Way	Round Trip	One Way	Round Trip	One Way	Round Trip	One Way	Round Trip	One Way	Round Trip	One Way	Round Trip	One Way	Round Trip	One Way	Round Trip	One Way	Round Trip	One Way	Round Trip	One Way	Round Trip	One Way	Round Trip		
836.90	1506.50	534.00	961.20	720.00	1296.00	450.00	810.00	—	—	580.00	1224.00	420.00	756.00	680.00	1224.00	420.00	756.00	799.20	1438.60	505.30	909.60	—	—	—	—
1030.60	1885.10	667.60	1225.20	970.60	1777.10	617.60	1135.20	—	—	930.60	1705.10	607.60	1117.20	930.60	1705.10	607.60	1117.20	1020.60	1851.10	662.60	1216.20	—	—	—	—
1040.20	1904.40	669.00	1228.00	970.60	1796.00	619.00	1138.00	—	—	940.20	1724.40	609.00	1120.00	940.20	1724.40	609.00	1120.00	1030.20	1886.40	664.00	1219.00	—	—	—	—
1015.40	1854.80	665.40	1200.80	955.40	1746.80	605.40	1110.80	—	—	915.40	1674.80	595.40	1092.80	915.40	1674.80	595.40	1092.80	1005.40	1836.80	650.40	1191.80	—	—	—	—
1038.30	1900.60	665.00	1228.00	978.30	1792.60	619.00	1138.00	—	—	938.30	1720.60	609.00	1120.00	938.30	1720.60	609.00	1120.00	1028.30	1882.60	664.00	1219.00	—	—	—	—
1034.20	1892.30	669.00	1228.00	974.20	1784.30	619.00	1138.00	—	—	934.20	1712.30	609.00	1120.00	934.20	1712.30	609.00	1120.00	1024.20	1874.30	664.00	1219.00	—	—	—	—
1060.20	1944.40	690.10	1270.20	1004.20	1836.40	640.10	1180.20	—	—	960.20	1764.40	630.10	1162.20	960.20	1764.40	630.10	1162.20	1060.20	1926.40	686.10	1261.20	—	—	—	—
1080.00	1984.00	712.00	1300.00	1026.00	1896.00	660.00	1210.00	—	—	980.00	1804.00	650.00	1190.00	980.00	1804.00	650.00	1190.00	1080.00	1984.00	712.00	1300.00	—	—	—	—
1015.40	1854.70	665.40	1200.80	955.40	1746.80	605.40	1110.80	—	—	915.40	1674.80	595.40	1092.80	915.40	1674.80	595.40	1092.80	1005.40	1836.80	650.40	1191.80	—	—	—	—
997.50	1818.30	642.00	1173.90	937.50	1710.90	592.00	1083.90	—	—	897.50	1638.90	582.00	1065.90	897.50	1638.90	582.00	1065.90	987.50	1900.90	637.00	1164.90	—	—	—	—
1040.20	1904.40	669.00	1228.00	970.60	1796.00	619.00	1138.00	—	—	940.20	1724.40	609.00	1120.00	940.20	1724.40	609.00	1120.00	1030.20	1886.40	664.00	1219.00	—	—	—	—
1080.00	1984.00	712.00	1300.00	1026.00	1896.00	660.00	1210.00	—	—	980.00	1804.00	650.00	1190.00	980.00	1804.00	650.00	1190.00	1080.00	1984.00	712.00	1300.00	—	—	—	—
840.00	1584.00	550.00	990.00	820.00	1476.00	500.00	900.00	—	—	780.00	1404.00	490.00	882.00	780.00	1404.00	490.00	882.00	870.00	1566.00	545.00	981.00	—	—	—	—
1046.40	1916.80	679.00	1249.50	986.40	1808.80	625.80	1159.50	—	—	946.40	1736.80	619.00	1141.50	946.40	1736.80	619.00	1141.50	1036.40	1898.80	674.00	1249.50	—	—	—	—
880.00	1584.00	550.00	990.00	820.00	1476.00	500.00	900.00	—	—	780.00	1404.00	490.00	882.00	780.00	1404.00	490.00	882.00	870.00	1566.00	545.00	981.00	—	—	—	—
840.00	1584.00	550.00	990.00	820.00	1476.00	500.00	900.00	—	—	780.00	1404.00	490.00	882.00	780.00	1404.00	490.00	882.00	870.00	1566.00	545.00	981.00	—	—	—	—
903.10	1630.10	570.20	1030.30	843.10	1522.10	520.20	940.30	—	—	803.10	1450.10	5													

NWA GENERAL INFORMATION



AIRLINE TRIP INSURANCE: You may purchase insurance covering your trip anywhere in North America or Hawaii at any Northwest city.

AIR TAXI SERVICE: This service is available at many cities served by NWA to off-line points.

BAGGAGE: "Baggage" includes all luggage, such as brief cases, packages, typewriters, camera equipment and similar articles, whether carried in the cabin, or checked prior to boarding. Free baggage allowance and excess charges are: (a) 40 lbs. when traveling first class or tourist entirely within the Continental U.S.; excess charges are 1/2 of 1% per pound of the adult first class propeller fare. (b) 66 lbs. first class, 44 lbs. tourist between certain U.S. cities and Canada; excess charges are 1/2 of 1% per pound of the adult first class propeller fare. (c) 66 lbs. first class, 44 lbs. tourist on all travel within the Orient, to or from the Orient, to or from Hawaii and to or from Alaska (except between Portland or Seattle and Anchorage); excess charges are 1% per kilo of the adult first class propeller fare. (d) 66 lbs. first class or tourist between Portland or Seattle and Anchorage when traveling to or from Alaska; excess charges are 1% per kilo of the applicable adult fare. Minimum charge is 25c. Northwest's liability for baggage will not exceed \$100 per passenger traveling to, from, or within the Orient; or \$250 per passenger traveling within the U.S. and Canada, or to and from Hawaii or Alaska. You may declare a higher valuation and pay a slight additional charge.

BERTH ACCOMMODATIONS: Berths are available on most DC-7C and DC-8 flights.

CAR RENTAL SERVICE: Automobiles are available for rental at practically all cities served by Northwest (see car-rental listing in the table of NWA offices in this folder). When making your reservation, you may request your Northwest agent to arrange that a car be waiting for you on arrival.

CHECK-IN TIME: Passengers expect on-time performance. In your best interests, we request you report to the Northwest ticket counter at least 20 minutes prior to scheduled departure of your flight. For international trips, allow at least one hour for customs clearance. Your reservation is subject to cancellation if you do not appear at least 10 minutes prior to departure.

CHILDREN'S FARES: (a) One child under 2 years, not occupying a seat or berth and accompanied by a full-fare passenger, will be carried free on services within the U.S. and Canada, or to Alaska. On services to Hawaii or the Orient, 10% of the adult fare is charged. (b) Children under 2 years occupying a seat, and children under 12 years, when accompanied, are charged 50% of the adult fare. (c) Unless prior arrangement is made, children under 8 years must be accompanied by an adult. (d) Children between 12 to 22 years pay 3/4 of one-way fare if traveling under Family Plan.

FAMILY PLAN: With purchase of a first-class one-way ticket for travel within the 48 adjoining states and the District of Columbia between 12:01 p.m. Mondays thru 12:01 p.m. Thursdays, and at any time on Saturdays, you may buy additional tickets at 3/4 price for your spouse and all children 12 through 21 years of age to accompany you. One child under 2 years not occupying a seat may travel free.

GROUND TRANSPORTATION: In all cities served, Northwest has arranged with independent operators for transportation at reasonable rates between downtown areas and the airports. See the listing of NWA offices in this folder for fares and pickup times.

SCHEDULED HELICOPTER SERVICE: is available from airports in Chicago and New York City to many points in their Respective Metropolitan Areas. At New York, there will be no additional charges for this service, in most cases, if you are traveling to or from a point west of Detroit.

HOTEL RESERVATIONS: Your Northwest agent will be happy to assist you in making hotel reservations at any city on our international system.

INCLUSIVE TOURS: All-expense Northwest Air Vacations are available to many domestic and international cities. Consult any Northwest office or your travel agent for complete details.

PETS: Suitably confined pets may be carried in the cargo compartment on DC-8, Jet-Prop and freighter flights. Contact your Northwest office for arrangements.

RECONFIRMATION: You must reconfirm at least 6 hours prior to departure for a return or continuing reservation on flights from cities in Florida, on flights between Seattle and Anchorage and on non-stop flights between New York or Chicago and Anchorage. Return or continuing reservations on Trans-Pacific flights between U.S. and Japan, Hong Kong or the Philippines must be reconfirmed at least 72 hours prior to departure and from Honolulu to Continental U.S. at least 48 hours prior to departure. For all other return and continuing reservations on Northwest we suggest you call our reservations office at the boarding point of your return or continuing flight and leave a telephone number where you may be reached.

RESERVATIONS: You may obtain reservations for any flight by telephoning, wiring, or writing any Northwest Orient Airlines office, a travel agent, or hotel transportation desk. Reservations are tentative until tickets are purchased. If your plans change, please cancel your reservation as far in advance as possible so that other passengers can be accommodated.

RESPONSIBILITY FOR DEPARTURES, ARRIVALS, AND CONNECTIONS: Northwest is not responsible for failure of aircraft to depart or arrive on scheduled time, or failure to make connections with other flights.

SCHEDULES AND FARES: All schedules and fares are subject to change without notice, and Northwest is not responsible for errors therein.

STOPOVERS: You may stopover at any city enroute, provided your reservation is made accordingly. For stopovers between cities within the U.S. the combination of fares over the stopover points would apply. Stopovers may be made at no additional cost when in connection with international travel.

TRAVEL DOCUMENTS: For international travel, you must possess valid passports, visas, certificates, or other documents as required by the countries involved. You may obtain specific information from any Northwest office.

EXPLANATION OF REFERENCES

EQUIPMENT:

- JET** → Douglas DC-8 Intercontinental Boeing 720B Fan-Jet
- ✈** → Jet-Prop—Electra II
- △** → Douglas DC-7C
- △** → Douglas DC-6B

CLASS OF SERVICE:

- F**—Signifies Imperial Service.
- T**—Signifies Coronation Coach Service.
- Y**—Signifies Economy Service.
- C**—Signifies Tourist/Coach — No Complimentary Meals.
- R**—Signifies Jet Tourist/Coronation Coach.
- N**—Signifies Night Tourist/Coach.

MEAL SERVICE: Complimentary meals are served to both first class and tourist passengers where indicated as follows: **B**—breakfast, **BH**—brunch, **L**—lunch, **D**—dinner, **S**—snack. Only first class passengers receive snack where **SN** indicated. Meal symbols in a circle such as **⊙**, indicate meals served boarding passengers only. Meal symbols in a square such as **⊠**, indicate meals served through passengers only. On flights between the West Coast and the Orient no meal symbols will be shown, however complimentary meals and snacks are served to first class and tourist passengers during normal meal periods.

IMPERIAL SERVICE: After departure from cities indicated with a **☞**, complimentary champagne, or imported wine, is served with meals or with special snack trays.

CORONATION COACH: Fast, comfortable, Radar equipped and Pressurized equipment. Complimentary meals served at regular meal times. Beverage service available.

FOOTNOTES:

(a) To determine Greenwich Meridian Time add or subtract hours as shown opposite these cities.

† Local traffic rights between Taipei and Manila subject to Philippine government approval.

(*)—Via Connection with another Airline at Tokyo.

SCHEDULED TIMES: Times printed in Light Type (10 00) indicate AM; times in Bold Type (10 00) indicate PM.

All times shown here are Local Times as observed by each city. EST—Eastern Standard Time, EDT—Eastern Daylight Time, CST—Central Standard Time, CDT—Central Daylight Time, MST—Mountain Standard Time, MDT—Mountain Daylight Time, PST—Pacific Standard Time, PDT—Pacific Daylight Time.

SCHEDULES and FARES ARE THOSE IN EFFECT AS OF SEPTEMBER 4, 1962 EXCEPT AS NOTED

Printed in U.S.A.

City	Car Rental	Passenger Reservations, and Information	Air Freight Information	Ticket Office	Airport	Miles	Pickup Time	Fare
Anchorage, Alaska Ann Arbor, Mich. Atlanta, Ga.		BROADway 5-8101 Glenview 3-2120 Cedar 3-5336	BROADway 2-6681 PARKway 2-4701 Polar 7-9756	Anchorage Westward Hotel Detroit Metropolitan Airport 47 Marietta Street, N. W. Lennox Square Shopping Center Airport Terminal Sino-British Siam, Ltd. (Agent) 303 N. Broadway, Midland Bank Bldg.	International Detroit Metropolitan Atlanta	6 9	75 60	1.50 1.35
Baltimore, Md. Bangkok, Thailand Billings, Mont.		Vernon 7-6663 35651, 30114, 31391-2 252-0121	SOUTHfield 1-4100 35651, 30114, 31391-2 252-7161	Keen Travel Agency Air India International 419 Boylston Street, Room 211 Bennett Agency Hiawatha Travel Service Keith Travel Agency Air India International	Friendship International Don Muang Logan Field Municipal	9 12.5 2	50 120 40	1.35 1.00 .75
Bismarck, N. D. Bombay, India Boston, Mass. Bozeman, Mont. Butte, Mont.		CAPital 3-7400	CAPital 3-7400	Copley 7-8211 586-6026 792-0409	Gallatin Silver Bow County	2 10 5	25 35 35	1.00 2.00 1.50
Calcutta, India		Financial 6-4900	686-5520	100 S. Michigan	O'Hare	22.5	80	2.25
Chicago, Ill.		Financial 6-4900	686-5520	100 S. Michigan	Chicago Helicopter Airways offers frequent service between O'Hare and Midway Airports, and to the Loop, Gary and Winnetka.			
Clearwater, Fla. Cleveland, Ohio Colombo, Ceylon Dallas, Texas Detroit, Mich.		446-9111 Tower 1-1167	446-9111 Winton 1-2442	1270 Euclid Ave. Air India International 211 No. Ervay Bldg. 1235 Washington Blvd. Lobby General Motors Building	St. Petersburg/Clearwater Internat'l Cleveland Hopkins Municipal Detroit Metropolitan	12 13	45 60	2.75 1.35
Djakarta, Indonesia Duluth, Minn. Evanston, Ill. Fairbanks, Alaska		GAMbir 5400 727-2525 Financial 6-4900 Globe 2-1101	GAMbir 5400 RANdolph 6-9562 Globe 2-1101	Garuda Indonesian Airways (Agent) 1649 Orrington Ave. Arctic Alaska Travel Service	O'Hare (Chicago)	17.3	90	2.00
Fargo, N. D. Fl. Lauderdale, Fla. Grand Forks, N. D. Great Falls, Mont. Hartford, Conn. Helena, Mont. Hempstead, Long Island, N. Y. Hollywood, Fla. Hong Kong, Br. Cr. Col.		234-5400 JACKson 2-1486 4-4628 Glendale 3-6511 522-3251 442-0012 IVanhoe 5-0200 JACKson 2-1486 21178, 32650, 33116	ADams 5-4277 JACKson 4-2064 4-4628 Glendale 3-6511 522-3251 442-0012 MURrayhill 9-4920 JACKson 4-2064 21178	625 1st Ave. No. Broward County Int'l. Airport Champeau Travel Service Rainbow Western Hotel (See Newark/New York) Atlas Travel Service Broward County Int'l. Airport St. Georges Bldg., Ice House Street	Hector Broward County International Municipal International (See Newark/New York) Municipal International (Idlewild) Broward County International Kai Tak	3 3.5 3.3 5	30 30 30 45	1.00 1.50 .65 1.00
Honolulu, Hawaii		83256	83256	2346 Kalakaua Avenue	International To Waikiki Airline Terminal To Downtown (Via Cab)	12 6	60 20	1.50 2.50 1.00
Indianapolis, Ind. Jamesstown, N. D. London, England		ME 1-9862 CLinton 2-3320 MAYfair 0085	CLinton 2-3320 MAYfair 0085	Airport Terminal Berkeley Square House, Berkeley Sq.	Municipal London W 1, England	6 3	40 20	1.00 3.00 1.00
Los Angeles, Calif Madison, Wis. Mandan, N. D. Manila, Philippines		MADison 7-0744 CHerry 4-5601 CAPital 3-7400 (Bismarck) 3-49-51	MADison 7-0744 CHerry 9-4811 CAPital 3-7400 (Bismarck) 3-49-51	504 West Sixth Street 10 So. Carroll Bismarck Municipal Manila Hotel Insular Life Building	Municipal Bismarck Municipal International Airport	6 8 7	40 60 75	1.00 3.00 1.00
Miami, Fla. Miami Beach, Fla.		FRanklin 7-2444 FRanklin 7-2444	NEWton 3-6503 NEWton 3-6503	300 S. E. First Street 240 71st Street 1626 Collins Ave. 114 East Wisconsin Rand Tower, Sixth and Marquette Southdale Center, 66th and France Hotel Leamington Lobby Global Travel Service Air India International (See Newark/New York)	Int'l Airport (20th Street) Int'l Airport (20th Street)	7 11	60 60	1.00 1.75
Milwaukee, Wis. Minneapolis, Minn.		BROADway 1-6320 PARKway 1-3511	HUMBoldt 3-0443 PARKway 6-2552	114 East Wisconsin Rand Tower, Sixth and Marquette Southdale Center, 66th and France Hotel Leamington Lobby Global Travel Service Air India International (See Newark/New York)	General Mitchell Minneapolis-St. Paul International Airport	6 9	50 60	1.15 1.50
Missoula, Mont. New Delhi, India New Haven, Conn.		Lincoln 3-7161 SState 7-3564	Lincoln 3-7161 SState 7-3564	West Side Airlines Term. 42 & 10th Ave. East Side Airlines Terminal, 38th & First Avenue, New York, N. Y. Statter-Hilton Hotel, 7th Ave. & 33rd St. 537 5th Avenue One Wall St. 200 Livingston St., Brooklyn 35 Mamaroneck Ave., White Plains	(See Newark/New York) Municipal Newark	13	45 60*	1.75
Newark, N. J.		Mitchell 3-8555 New York City passengers check-in point departure 45 minutes prior to flight time, and 6:30 PM. 13 miles Fare \$1.50.	Mitchell 3-8555 Westside Airlines Terminal 42nd St. and 10th Ave. Bus departure 45 minutes prior to flight time, add 10 minutes for flights departing between 4:00 PM and 6:30 PM. 13 miles Fare \$1.50.	West Side Airlines Term. 42 & 10th Ave. East Side Airlines Terminal, 38th & First Avenue, New York, N. Y. Statter-Hilton Hotel, 7th Ave. & 33rd St. 537 5th Avenue One Wall St. 200 Livingston St., Brooklyn 35 Mamaroneck Ave., White Plains	International (Idlewild) New York Airways offers frequent helicopter service between Idlewild, La Guardia and Newark Airports, and to Manhattan and White Plains, New York, and Stamford, Connecticut.	15	60 75*	1.75
New York, N. Y.		OREgon 9-8800 New York City passengers check-in point departure 60 minutes prior to flight departure time, add 15 minutes for flights departing between 5:00 PM and 6:30 PM and on all Jet departures. 15 miles Fare \$1.50.	MURrayhill 9-4920 38th St. and 1st Ave. Bus departure 45 minutes prior to flight departure time, add 15 minutes for flights departing between 5:00 PM and 6:30 PM and on all Jet departures. 15 miles Fare \$1.50.	West Side Airlines Term. 42 & 10th Ave. East Side Airlines Terminal, 38th & First Avenue, New York, N. Y. Statter-Hilton Hotel, 7th Ave. & 33rd St. 537 5th Avenue One Wall St. 200 Livingston St., Brooklyn 35 Mamaroneck Ave., White Plains	International (Idlewild) New York Airways offers frequent helicopter service between Idlewild, La Guardia and Newark Airports, and to Manhattan and White Plains, New York, and Stamford, Connecticut.	15	60 75*	1.75
Okinawa, Ryukyus Is. Osaka, Japan Philadelphia, Pa. Pittsburgh, Pa.		077-3501 231-3422, 231-9531 Ex. 208 PENnypacker 5-7021 SPalding 1-5600	088-2305 231-3422, 231-9531 Ex. 208 PENnypacker 5-7021 SPalding 1-1000	Awase Meadows Business Center Room 401 Asahi Bldg. 1420 Walnut St., Room 918 Penn Sheraton Hotel Lobby Hilton Hotel 616 S. W. Broadway	Naha Greater Pittsburgh	16 16	60 60	Meter 1.50
Portland, Ore.		CAPital 6-3211	ATlantic 8-5811	616 S. W. Broadway	Portland-International	9	60	1.50
Racine, Wis. Rochester, Minn. Saigon, Vietnam St. Paul, Minn.		MEIrose 7-6191 ATlas 2-3871 22446-7 PARKway 1-3511	ATlas 2-1709 22446-7 PARKway 6-2552	Kahler Hotel Lobby 116 Di Lo Nguyen Hue 4th and Wabasha Midway Motor Lodge, Univ. & Prior	Rochester Municipal Tan Son Nhut Minneapolis-St. Paul International Airport	9 4 10	45 75 60	1.35 2.50 1.50
St. Petersburg, Fla. San Francisco, Calif. Seattle, Wash. Seoul, Korea Singapore South Bend, Ind. Spokane, Wash.		ORange 1-3131 YUKon 2-5255 CHerry 3-8000 2-7150	HEMlock 6-9181 YUKon 2-5255 CHerry 3-4500 2-7245	3180 Central Ave. 657 Market St., Palace Hotel Bldg. 403 University St. Room 100, Bando Hotel Air India International Lobby Davenport Hotel	St. Petersburg/Clearwater Internat'l Seattle-Tacoma Kimpco International	12 13.3 15	40 75 120	1.50 1.50 2.00
Tacoma, Wash. Taipei, Taiwan Tampa, Fla.		FULTon 3-4316 4-7701 229-7761	FULTon 3-4316 4-3132 877-4951	901 Pacific Ave. 59A Chung Shan N. Rd., 2nd Sec. 312 Madison Street	Seattle-Tacoma Sung Shan Airport Tampa International	21 3 6.5	60 60 50	2.50 1.00 1.25
Tokyo, Japan		211-7211	211-7221	Nikkatsu International Building Imperial Hotel	Tokyo Int'l Airport	12	120	1.11
Toledo, Ohio Vancouver, B.C., Can. Vancouver, Wash. Washington, D. C.		241-3321 MUTual 3-8281 CAPital 6-3211 (Portland) STERling 3-9000	MUTual 3-8281 ATlantic 8-5811 (Portland) STERling 3-9014	StatterHilton Hotel, 16th & K St. N. W. 718 14th Street N. W.	Portland International Washington National Friendship International	7 5 31	35 40 80	Meter 1.35 2.50
West Palm Beach, Fla.		833-6485						
White Plains, N. Y. Windsor, Ont., Can. Winnipeg, Man., Can. Yakima, Wash.		WHiteplains 6-1183 WOODward 3-3500 (Detroit) SPruce 4-4438 GLEncourt 7-6131	WHiteplains 6-1183 LOGan 2-3414 (Detroit) SPruce 4-4438 GLEncourt 3-9934	35 Mamaroneck Avenue 419 Portage Avenue Central Washington Travel Service Global Travel Service Automobile Club of Michigan	International (Idlewild) Detroit Metropolitan Winnipeg Municipal Detroit Metropolitan	4 4	75 35	.75 1.00
Ypsilanti, Mich.		Glenview 3-2120	PARKway 2-4701					

EFFECTIVE SEPTEMBER 4-29, 1962

NORTHWEST *Orient* AIRLINES

EFFECTIVE SEPTEMBER 4-29, 1962

NORTHWEST *Orient* AIRLINES

SEPTEMBER 1962

OCTOBER 1962

S	M	T	W	T	F	S
						1
2	3	4	5	6	7	8
9	10	11	12	13	14	15
16	17	18	19	20	21	22
²³ ₃₀	24	25	26	27	28	29

S	M	T	W	T	F	S
	1	2	3	4	5	6
7	8	9	10	11	12	13
14	15	16	17	18	19	20
21	22	23	24	25	26	27
28	29	30	31			




**ONLY ON NORTHWEST
NON-STOP JET SERVICE BOTH WAYS
BETWEEN ALL THREE**

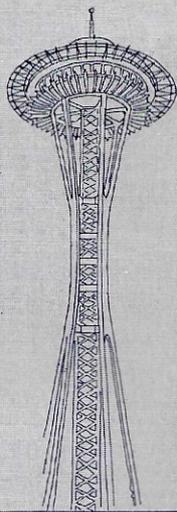
NEW YORK




CHICAGO



SEATTLE



ALSO DAILY LOW FARE JET-PROP SERVICE



**DAILY POLAR JETS BETWEEN
NEW YORK and TOKYO**
(EXCLUSIVE ROUTE! 2,000 MILES SHORTER)

CHICAGO and TOKYO
4 POLAR JETS WEEKLY